# UNITED STATES

# SECURITIES AND EXCHANGE COMMISSION

WASHINGTON, D.C. 20549

# FORM 8-K

CURRENT REPORT
Pursuant to Section 13 or 15(d) of the Securities Exchange Act of 1934

Date of Report (Date of Earliest Event Reported):

August 7, 2024

I	N	N	N Z	4T	E 4	$\sim$	റ	D	D
	1	17	, v	<b>~</b> I	יים		.,	1	

	(Exact name of registrant as specified in its charter)	
<u>Delaware</u>	<u>001-35210</u>	<u>54-1708481</u>
(State or other jurisdiction of incorporation)	(Commission File Number)	(I.R.S. Employer Identification No.)
295 Madison Ave., 12th Floor New York, NY		10017
(Address of principal executive offices)		(Zip Code)
Registrant's telephone number, including area code:		(212) 235-2691
Check the appropriate box below if the Form 8-K filing is intended to simultaneously satisf  Written communications pursuant to Rule 425 under the Securities Act (17 CFR 240  Soliciting material pursuant to Rule 14a-12 under the Exchange Act (17 CFR 240  Pre-commencement communications pursuant to Rule 14d-2(b) under the Exchange Pre-commencement communications pursuant to Rule 13e-4(c) under the Exchange Pre-commencement communications pursuant to Rule 13e-4(c) under the Exchange Pre-commencement communications pursuant to Rule 13e-4(c) under the Exchange Pre-commencement communications pursuant to Rule 13e-4(c) under the Exchange Pre-commencement communications pursuant to Rule 13e-4(c) under the Exchange Pre-commencement communications pursuant to Rule 13e-4(c) under the Exchange Pre-commencement communications pursuant to Rule 13e-4(c) under the Exchange Pre-commencement communications pursuant to Rule 13e-4(c) under the Exchange Pre-commencement communications pursuant to Rule 13e-4(c) under the Exchange Pre-commencement communications pursuant to Rule 13e-4(c) under the Exchange Pre-commencement communications pursuant to Rule 13e-4(c) under the Exchange Pre-commencement communications pursuant to Rule 13e-4(c) under the Exchange Pre-commencement communications pursuant to Rule 13e-4(c) under the Exchange Pre-commencement communications pursuant to Rule 13e-4(c) under the Exchange Pre-commencement Communications pursuant to Rule 13e-4(c) under the Exchange Pre-commencement Communications pursuant to Rule 13e-4(c) under the Exchange Pre-commencement Communications pursuant to Rule 13e-4(c) under the Exchange Pre-commencement Communications pursuant to Rule 13e-4(c) under the Exchange Pre-commencement Communications Pre-comm	230.425) 0.14a-12) nge Act (17 CFR 240.14d-2(b))	sllowing provisions (see General Instruction A.2. below):
Securities registered pursuant to Section 12(b) of the Act:  Title of each class	Trading Symbol	Name of each exchange on which registered
Common Stock, par value \$0.001 per share	VATE	New York Stock Exchange
Preferred Stock Purchase Rights	N/A	New York Stock Exchange
Indicate by check mark whether the registrant is an emerging growth company as define (§240.12b-2 of this chapter).  Emerging growth company  If an emerging growth company, indicate by check mark if the registrant has elected not to 13(a) of the Exchange Act.		

## Item 2.02 Results of Operations and Financial Condition

On August 7, 2024, INNOVATE Corp. (the "Company") issued a press release announcing its results for the quarter ended June 30, 2024 (the "Earnings Release") and posted the INNOVATE Corp. Second Quarter 2024 Conference Call Investor Presentation to its Investor Relations section of the Company's website at <a href="http://www.innovatecorp.com">http://www.innovatecorp.com</a>.

A copy of the Earnings Release and the investor presentation are attached hereto as Exhibits 99.1 and 99.2, respectively, and are incorporated herein by reference.

#### Item 7.01 Regulation FD Disclosure

As previously announced, the Company will conduct a conference call today, Wednesday, August 7, 2024 at 4:30 p.m. ET. The presentation slides to be used during the call, attached hereto as Exhibit 99.2, will be available on the "Investor Relations" section of the Company's website (<a href="http://www.innovatecorp.com">http://www.innovatecorp.com</a>) immediately prior to the call. The conference call and the presentation slides will be simultaneously webcast on the "Investor Relations" section of the Company's website beginning at 4:30 p.m. ET on Wednesday, August 7, 2024. The information contained in, or that can be accessed through the Company's website is not a part of this filing.

The information in Item 2.02 and Item 7.01 of this Current Report on Form 8-K, including Exhibits 99.1 and 99.2, is being furnished and shall not be deemed "filed" for purposes of Section 18 of the Securities Exchange Act of 1934, as amended (the "Exchange Act"), or otherwise subject to the liabilities of that Section, nor shall it be deemed incorporated by reference into any of the Company's filings under the Securities Act of 1933, as amended, or the Exchange Act, whether made before or after the date hereof and regardless of any general incorporation language in such filings, except to the extent expressly set forth by specific reference in such a filing.

# Item 9.01 Financial Statements and Exhibits

(d) Exhibits Exhibit

No.	Description
99.1	Press Release of INNOVATE Corp., dated August 7, 2024
99.2	INNOVATE Corp. Second Quarter 2024 Conference Call Investor Presentation
104	Cover Page Interactive Data File (formatted as Inline XBRL and contained in Exhibit 101).

# SIGNATURES

Pursuant to the requirements of the Securities Exchange Act of 1934, the registrant has duly caused this report to be signed on its behalf by the undersigned hereunto duly authorized.

INNOVATE Corp.

August 7, 2024 By:

Name: Michael J. Sena Title: Chief Financial Officer

/s/ Michael J. Sena



## FOR IMMEDIATE RELEASE

## INNOVATE Corp. Announces Second Quarter 2024 Results

- Infrastructure: DBM Global achieved second quarter revenue of \$305.2 million -
- Life Sciences: R2 achieved record Glacial system sales in North America in the second quarter -
- Spectrum: Broadcasting's growth driven by launch of new networks and cost-cutting efforts -

NEW YORK, NY, August 7, 2024 - INNOVATE Corp. ("INNOVATE" or the "Company") (NYSE: VATE) announced today its consolidated results for the second quarter.

# Financial Summary

(in millions, except per share amounts)	 Three Months Ended June 30,				Six Months Ended June 30,					
	2024		2023	Increase / (Decrease)		2024		2023	Increase / (Decrease)	
Revenue	\$ 313.1	\$	368.8	(15.1)%	\$	628.3	\$	686.7	(8.5)%	
Net income (loss) attributable to common stockholders and participating preferred stockholders	\$ 14.1	\$	(10.5)	234.3 %	\$	(3.6)	\$	(20.7)	82.6 %	
Basic earnings (loss) per share attributable to common stockholders	\$ 0.11	\$	(0.13)	184.6 %	\$	(0.03)	\$	(0.27)	88.9 %	
Diluted earnings (loss) per share attributable to common stockholders	\$ 0.10	\$	(0.13)	176.9 %	\$	(0.03)	\$	(0.27)	88.9 %	
Total Adjusted EBITDA(1)	\$ 26.7	\$	16.5	61.8 %	\$	39.5	\$	21.4	84.6 %	

(1) Reconciliation of GAAP to Non-GAAP measures follows

#### Commenter

"INNOVATE achieved strong second quarter financial results, reporting revenue of \$313.1 million," said Avie Glazer, Chairman of INNOVATE. "Infrastructure delivered net income attributable to INNOVATE and Adjusted EBITDA year-over-year growth again in the second quarter. At Life Sciences, R2 once again achieved record high Glacial system unit sales in North America in the second quarter, a 200% increase over the same period last year and MediBeacon continues to work through their substantive review of the kidney monitoring program with the FDA. And at Spectrum, we improved both on the top and bottom line in the second quarter as well as year-to-date."

"Our strong second quarter results are underscored by the performance across our three operating segments," said Paul Voigt, INNOVATE's Interim CEO. "DBM expanded margins further in the quarter highlighting the team's resiliency in a softer construction market. At Pansend, R2 experienced strong momentum in North America unit sales which grew, again, in the second quarter, while MediBeacon continues to see great opportunity in the market for real time monitoring of kidney function. Finally, Broadcasting continues to fill our station platform with higher quality business that has translated into stronger financial results."

#### Second Quarter 2024 and Recent Highlights

- DBM Global Inc. ("DBM Global") redeemed its intercompany \$41.8 million DBM Global Series A Preferred Stock from DBM Global Intermediate Holdco Inc. ("DBMGi") on June 28, 2024 for \$41.8 million in cash, which was remitted to INNOVATE. DBMGi is a 100% owned subsidiary of INNOVATE.
- The Company announced that the Board of Directors approved a 1-for-10 reverse stock split of the Company's common stock which is expected to commence trading on a split-adjusted basis when the markets open on August 9,

### Infrastructure

- DBM Global reported second quarter 2024 revenue of \$305.2 million, a decrease of 15.8%, compared to \$362.4 million in the prior year quarter. Net Income attributable to INNOVATE was \$21.0 million, compared to \$7.0 million for the prior year quarter. Adjusted EBITDA increased to \$32.5 million from \$23.5 million in the prior year quarter.
- . DBM Global has continued to work through its backlog as many new project awards have slowed thus far in 2024. However, DBM has been active in the market, from a bidding perspective, in the second quarter.
- DBM Global grew gross margin to 20.2% in the second quarter, an expansion of approximately 650 basis points year-over-year and Adjusted EBITDA margin to 10.6% in the second quarter, an expansion of approximately 420 basis points year-over-year.
- DBM Global's reported backlog and adjusted backlog, which takes into consideration awarded but not yet signed contracts, was \$0.8 billion and \$1.0 billion, respectively, as of June 30, 2024, compared to reported and adjusted backlog of \$1.1 billion and \$1.2 billion, respectively, as of December 31, 2023.

#### Life Sciences

- R2 Technologies, Inc. ("R2") once again broke sales and revenue records in North America.
  - · Both patient treatment counts and average usage per account averages continue to increase, closing out the second quarter with another record high for both metrics.
  - MediBeacon continues to work through their substantive review of the kidney monitoring program with the FDA.
- BeneVir Biopharm, which was sold to Janssen Biotech, Inc., one of the Janssen Pharmaceutical Companies of Johnson & Johnson in 2018, entered Phase I of the clinical study related to the Oncolytic Virus as Monotherapy and in Combination for Advanced Solid Tumors.

### Spectrum

- FreeTV launched their third network, Defy, with HC2 Broadcasting providing broadcast distribution across 60% of the United States. Additionally, launched news channels Salem Media and First TV that are benefiting from the presidential news cycle.
- · Progress with Public Media Venture Group ("PMVG") to advance our collaborative efforts with PBS stations across the country in areas such as ATSC 3.0 and datacasting.
- · Overall, the OTA broadcast market continues to strengthen as advertising continues to show improvement over prior two years.
- Working closely with Qualcomm among other to explore the potential for 5G broadcasting opportunities in the U.S.
- · Beginning to selectively add stations in markets with no prior HC2 Broadcasting coverage, specifically, filed to acquire a station in Monterey, CA, K09AAF, which will strengthen statewide coverage in California.
- Broadcasting reported second quarter 2024 revenue of \$6.2 million, compared to \$5.7 million in the prior year quarter. Net Loss attributable to INNOVATE was \$5.0 million compared to \$5.3 million in the prior year quarter. Adjusted EBITDA was \$1.5 million, compared to \$0.8 million in the prior year quarter.

## Second Quarter 2024 Financial Highlights

Revenue: For the second quarter of 2024, INNOVATE's consolidated revenue was \$313.1 million, a decrease of 15.1%, compared to \$368.8 million for the prior year quarter. The decrease was driven by our Infrastructure segment, which was partially offset by increases at our Life Sciences and Spectrum segments. The decrease at our Infrastructure segment was primarily driven by the timing and size of projects at Banker Steel and DBMG's commercial structural steel fabrication and erection business, both of which had increased activity in the comparable period on certain large commercial construction projects that are now at or near completion in the current period. This was partially offset by an increase at the industrial maintenance and repair business as a result of an increase in project work. The increase at our Life Sciences segment was primarily due to incremental unit sales from the launch of the Glacial fx system in the second half of 2023 and an increase in Glacial Rx units sold compared to the prior year period. The increase at our Spectrum segment was primarily driven by network launches and expanded coverage with existing customers.

## REVENUE by OPERATING SEGMENT

(in millions)	 Three Months Ended June 30,						Six Months Ended June 30,				
	 2024		2023	Increase / (De	ecrease)	20	24	2	023	Increase / (I	Decrease)
Infrastructure	\$ 305.2	\$	362.4	\$	(57.2)	\$	613.1	\$	674.1	\$	(61.0)
Life Sciences	1.7		0.7		1.0		2.7		1.2		1.5
Spectrum	6.2		5.7		0.5		12.5		11.4		1.1
Consolidated INNOVATE	\$ 313.1	\$	368.8	\$	(55.7)	\$	628.3	\$	686.7	\$	(58.4)

Net Income (Loss): For the second quarter of 2024, INNOVATE reported a Net Income attributable to common stockholders and participating preferred stockholders of \$14.1 million, or \$0.10 per fully diluted share, compared to a Net Loss of \$10.5 million, or \$0.13 per fully diluted share, for the prior year quarter. The increase in Net Income was primarily due to a net increase in gross profit of \$13.0 million, an increase in other operating income of \$10.6 million, a \$3.7 million decrease in tax expense and a decrease in depreciation and amortization of \$1.2 million, which was partially offset by an increase in selling, general and administrative ("SG&A") expenses of \$1.8 million and an increase of \$0.8 million in the loss from equity investees. The increase in gross profit was primarily driven by our Infrastructure segment due to timing and size of projects that are now at or near completion in the current period, including the effect of changes in estimated costs to complete those projects recognized in the ordinary course of business, and, to a lesser extent, our Spectrum and Life Sciences segments. The overall increase in other operating income was driven by our Infrastructure segment primarily as a result of a gain on lease modification and gain on the sale of various properties in the current period. The overall decrease in tax expense was driven by the tax expense of INNOVATE Corp's U.S. consolidated group utilizing its remaining unlimited NOLs in 2024 and due to the Tax Cut and Jobs Act's 80 percent limitation on net operating losses incurred after 2017, resulting in the annual effective tax rate for the current period being applied to the U.S. consolidated group's 2024 year-to-date income as calculated under ASC 740. The overall decrease in depreciation and amortization was primarily driven by our Infrastructure segment, as certain customer contract intangibles became fully amortized in the second quarter of 2023. The overall increase in SG&A expenses was primarily driven by our Infrastructure segment and

changes, and a decrease in legal fees. The overall increase in loss from equity investees was due to an increase in losses from MediBeacon as a result of \$1.1 million additional convertible note investments in MediBeacon, which Pansend recognized \$1.1 million of equity method losses which were previously unrecognized. Pansend made no convertible note investments during the comparable period.

# NET INCOME (LOSS) by OPERATING SEGMENT

(in millions)	Three Months Ended June 30,						Six Months Ended June 30,					
		2024		2023	Incre	ease / (Decrease)		2024		2023	Increase / (l	Decrease)
Infrastructure	\$	21.0	\$	7.0	\$	14.0	\$	25.4	\$	9.0	\$	16.4
Life Sciences		(3.8)		(2.9)		(0.9)		(8.3)		(5.7)		(2.6)
Spectrum		(5.0)		(5.3)		0.3		(9.8)		(10.3)		0.5
Non-Operating Corporate		2.1		(8.2)		10.3		(10.4)		(20.1)		9.7
Other and eliminations		0.1		(0.5)		0.6		0.1		8.2		(8.1)
Net income (loss) attributable to INNOVATE Corp.	\$	14.4	\$	(9.9)		24.3	\$	(3.0)	\$	(18.9)	\$	15.9
Less: Preferred dividends		0.3		0.6		(0.3)		0.6		1.8		(1.2)
Net income (loss) attributable to common stockholders and participating preferred stockholders	\$	14.1	\$	(10.5)	\$	24.6	\$	(3.6)	s	(20.7)	\$	17.1

• Adjusted EBITDA: For the second quarter of 2024, total Adjusted EBITDA, was \$26.7 million compared to total Adjusted EBITDA of \$16.5 million for the prior year quarter. The increase in Adjusted EBITDA was primarily driven by higher margins on certain large commercial construction projects that are now at or near completion in the current period at DBMG's commercial structural steel fabrication and erection business, a decrease in compensation-related expenses, due to headcount changes, and a decrease in legal fees at our Non-Operating Corporate segment and an increase in revenue driven by network launches and expanded coverage with existing customers at our Spectrum segment. The increase in Adjusted EBITDA was partially offset by a decrease in margins at Banker Steel due to timing of completion of a large commercial construction project and an increase in recurring SG&A expenses, primarily as a result of an increase in compensation-related expenses and accounting-related costs. The increase in Adjusted EBITDA was also partially offset by an increase in losses at our Life Sciences segment as a result of additional convertible note investments in MediBeacon by Pansend during the three months ended June 30, 2024, which increased Pansend's basis in MediBeacon by \$1.1 million and led to Pansend recognizing \$1.1 million of equity method losses which were previously unrecognized. Pansend made no convertible note investments during the comparable period.

## ADJUSTED EBITDA by OPERATING SEGMENT

(in millions)		7	Three Months E	nded June 30	,	Six Months Ended June 30,				
	-	2024	2023	3	Increase / (Decrease)	2024	2023	Increase/(Decrease)		
Infrastructure	\$	32.5	\$	23.5	\$ 9.0	\$ 50.8	\$ 39.8	\$ 11.0		
Life Sciences		(4.8)		(3.9)	(0.9)	(9.0)	(11.7)	2.7		
Spectrum		1.5		0.8	0.7	3.1	1.2	1.9		
Non-Operating Corporate		(2.5)		(3.4)	0.9	(5.4)	(6.9)	1.5		
Other and eliminations		_		(0.5)	0.5	_	(1.0)	1.0		
Total Adjusted EBITDA	\$	26.7	\$	16.5	\$ 10.2	\$ 39.5	\$ 21.4	\$ 18.1		

on-Operating Corporate segment had cash and cash equival	ens of \$43.0 minor compact to \$2.3 i	minon at December 31, 2023.	
		5	

# Conference Call

INNOVATE will host a live conference call to discuss its second quarter 2024 financial results and operations today at 4:30 p.m. ET. The Company will post an earnings supplemental presentation in the Investor Relations section of the INNOVATE website at <a href="mailto:innovate-ir.com">innovate-ir.com</a> to accompany the conference call. Dial-in instructions for the conference call and the replay follows.

- Live Webcast and Call. A live webcast of the conference call can be accessed by interested parties through the Investor Relations section of the INNOVATE website at innovate-ir.com.
  - Dial-in: 1-800-717-1738 (Domestic Toll Free) / 1-646-307-1865 (Toll/International)
  - Participant Entry Number: 1133462

## • Conference Replay\*

- Dial-in: 1-844-512-2921 (Domestic Toll Free) / 1-412-317-6671 (Toll/International)
- Conference Number: 1133462

# About INNOVATE Corp.

INNOVATE Corp., is a portfolio of best-in-class assets in three key areas of the new economy – Infrastructure, Life Sciences and Spectrum. Dedicated to stakeholder capitalism, INNOVATE employs approximately 4,000 people across its subsidiaries. For more information, please visit: www.INNOVATECorp.com.

## Contacts

## Investor Contact:

Anthony Rozmus ir@innovatecorp.com (212) 235-2691

<sup>\*</sup>Available approximately two hours after the end of the conference call through August 20, 2024.

### Non-GAAP Financial Measures

In this press release, INNOVATE refers to certain financial measures that are not presented in accordance with U.S. generally accepted accounting principles ("GAAP"), including Total Adjusted EBITDA (excluding discontinued operations, if applicable) and Adjusted EBITDA for its operating segments. In addition, other companies may define Adjusted EBITDA differently than we do, which could limit its usefulness.

#### Adjusted FRITDA

Management believes that Adjusted EBITDA provides investors with meaningful information for gaining an understanding of our results as it is frequently used by the financial community to provide insight into an organization's operating trends and facilitates comparisons between peer companies, since interest, taxes, depreciation, amortization and the other items listed in the definition of Adjusted EBITDA below can differ greatly between organizations as a result of differing capital structures and tax strategies. Adjusted EBITDA can also be a useful measure of a company's ability to service debt. While management believes that non-U.S. GAAP measurements are useful supplemental information, such adjusted results are not intended to replace our U.S. GAAP financial results. Using Adjusted EBITDA as a performance measure has inherent limitations as an analytical tool as compared to net income (loss) or other U.S. GAAP financial measures, as this non-GAAP measure excludes certain items, including items that are recurring in nature, which may be meaningful to investors. As a result of the exclusions, Adjusted EBITDA should not be considered in isolation and does not purport to be an alternative to net income (loss) or other U.S. GAAP financial measures as a measure of our operating performance.

The calculation of Adjusted EBITDA, as defined by us, consists of Net income (loss) attributable to INNOVATE Corp., excluding: discontinued operations, if applicable; depreciation and amortization; other operating (income) loss, which is inclusive of (gain) loss on sale or disposal of assets, lease termination costs, (gains) losses on lease modifications, asset impairment expense and FCC reimbursements; interest expense; other (income) expense, net; income tax expense (benefit); non-controlling interest; share-based compensation expense; restructuring and exit costs; and acquisition and disposition costs.

## Cautionary Statement Regarding Forward-Looking Statements

Safe Harbor Statement under the Private Securities Litigation Reform Act of 1995: This press release contains, and certain oral statements made by our representatives from time to time may contain, "forward-looking statements." Generally, forward-looking statements include information describing actions, events, results, strategies and expectations and are generally identifiable by use of the words "believes," "expects," "intends," "anticipates," "plans," "seeks," "estimates," "projects," "may," "will," "could," "might," or "continues" or similar expressions. Such forward-looking statements are based on current expectations and inherently involve certain risks, assumptions and uncertainties. The forward-looking statements in this press release include, without limitation, any statements regarding INNOVATE's plans and expectations for future growth and ability to capitalize on potential opportunities, the achievement of INNOVATE's strategic objectives, expectations for performance of new projects and realization of revenue from the backlog at DBM Global, anticipated success from the continued sale of new products in the Life Sciences segment, possible developments regarding the FDA approval process at MediBeacon, anticipated performance of new channels and LPTV frequencies, expanded uses for LPTV channels in the Spectrum segment and the potential deployment of datacasting, anticipated agreements in the Spectrum segment with public broadcast networks, anticipated 5G broadcasting opportunities in the Spectrum segment, anticipated developments regarding Federal Communications Commission approval to convert existing station to 5G broadcast, our intentions to regain compliance with the NYSE's continued listing standards, and changes in macroeconomic and market conditions and market volatility, including interest rates, the value of securities and other financial assets, and the impact of such changes and volatility on INNOVATE's financial position. Such statements are based on the beliefs and assumptions of INNOVATE'

The Company believes these judgments are reasonable, but these statements are not guarantees of performance, results or the creation of stockholder value and the Company's actual results could differ materially from those expressed or implied in the forward-looking statements due to a variety of important factors, both positive and negative, including those that may be identified in subsequent statements and reports filed with the Securities and Exchange Commission ("SEC"), including in our reports on Forms 10-K, 10-Q, and 8-K. Such important factors include, without limitation: our dependence on distributions from our subsidiaries to fund our operations and payments on our obligations; the impact on our business and financial condition of our substantial indebtedness and any significant additional indebtedness and other financing obligations we may incur; our dependence on the retaining and recruitment of key personnel; volatility in the trading price of our common stock; the impact of potential supply chain disruptions, labor shortages and increases in overall price levels, including in transportation costs; interest rate environment; developments relating to the ongoing hostilities in Ukraine and Israel; increased competition in the markets in which our operating segments conduct their businesses; our ability to successfully identify any strategic acquisitions or business opportunities; uncertain global economic conditions in the markets in which our operating segments conduct their businesses; changes in regulations and tax laws; covenant noncompliance risk; tax consequences associated with our acquisition, holding and disposition of target companies and assets; the ability of our operating segments to attract and retain customers; our expectations regarding the timing, extent and effectiveness of our cost reduction initiatives and management's ability to moderate or control discretionary spending; our expectations and timing with respect to any strategic dispositions and sales of our operating subsidiaries

Although INNOVATE believes its expectations and assumptions regarding its future operating performance are reasonable, there can be no assurance that the expectations reflected herein will be achieved. These risks and other important factors discussed under the caption "Risk Factors" in our most recent Annual Report on Form 10-K filed with the SEC, and our other reports filed with the SEC could cause actual results to differ materially from those indicated by the forward-looking statements made in this press release.

You should not place undue reliance on forward-looking statements. All forward-looking statements attributable to INNOVATE or persons acting on its behalf are expressly qualified in their entirety by the foregoing cautionary statements. All such statements speak only as of the date made, and unless legally required, INNOVATE undertakes no obligation to update or revise publicly any forward-looking statements, whether as a result of new information, future events or otherwise.

# INNOVATE CORP. CONDENSED CONSOLIDATED STATEMENTS OF OPERATIONS (Unaudited, in millions, except shares and per share amounts)

	Three Months Ended	June 30,	Six Months E	nded June 30,
	2024	2023	2024	2023
Revenue	\$ 313.1 \$	368.8	\$ 628.3	\$ 686.7
Cost of revenue	247.5	316.2	514.1	590.5
Gross profit	 65.6	52.6	114.2	96.2
Operating expenses:				
Selling, general and administrative	42.9	41.1	82.4	82.8
Depreciation and amortization	4.4	5.6	8.8	11.9
Other operating (income) loss	(10.5)	0.1	(8.6)	(0.3)
Income from operations	 28.8	5.8	31.6	1.8
Other (expense) income:				
Interest expense	(16.5)	(16.3)	(33.7)	(31.9)
Loss from equity investees	(1.1)	(0.3)	(2.3)	(4.3)
Other income (expense), net	0.2	0.3	(1.0)	16.8
Income (loss) from operations before income taxes	 11.4	(10.5)	(5.4)	(17.6)
Income tax benefit (expense)	2.5	(1.2)	(0.8)	(2.1)
Net income (loss)	13.9	(11.7)	(6.2)	(19.7)
Net loss attributable to non-controlling interests and redeemable non-controlling interests	0.5	1.8	3.2	0.8
Net income (loss) attributable to INNOVATE Corp.	14.4	(9.9)	(3.0)	(18.9)
Less: Preferred dividends	0.3	0.6	0.6	1.8
Net income (loss) attributable to common stockholders and participating preferred stockholders	\$ 14.1 \$	(10.5)	\$ (3.6)	\$ (20.7)
Earnings (loss) per common share				
Basic	\$ 0.11 \$	(0.13)	\$ (0.03)	\$ (0.27)
Diluted	\$ 0.10 \$	(0.13)		. ,
Weighted average common shares outstanding				
Basic	89,204,850	77,922,241	83,929,228	77,806,010
Diluted	144 257 552	77 922 241	83 929 228	77 806 010

# INNOVATE CORP. CONDENSED CONSOLIDATED BALANCE SHEETS (Unaudited, in millions, except share amounts)

United to the contain equipation of the contain equipation equipation of the contain equipation of the contained equipation equipation equipation equipation equipation of the contained equipation equipati		June 30, 2024	December 31, 2023
日本日本の日本の日本の日本の日本の日本の日本の日本の日本の日本の日本の日本の日本	Assets		
日本日本 日本日本 日本日本 日本日本 日本日本 日本日本 日本日本	•		
Internation         209         224           Assats half braile         — 1         3           Office current asset         314         4         14           Chall current asset         3049         3179           Investments         18         18         18           Deferred tax seed         19         2         2           Popper, plant adequipment, et         137         15         2         2           Goodwill         179         18         3         18         3         18         3         18			
の時間では関する			
1987			
対対性性性性性性性性性性性性性性性性性性性性性性性性性性性性性性性性性			
Deferred as seased         1,45         1,56           Posperty, paland equipmen, et         1,27         1,27           Godwill         1,27         1,27           Inlangibles, et         1,51         1,51           Other seets         2,54         1,61           Total seets         2,54         1,61           Total seets         2,50         1,61           Total seets         3,50         1,61           Total seets         3,50         1,62           Total seets         3,50         1,62           Accrued landifies         9,0         1,62           Other control debt obligations         9,0         1,62           Other control debt obligations         1,5         1,61           Other control landifies         1,5         1,61           Other control landifies         2,5         1,6           Defer control landifies         3,1         1,6           Total control landifies         3,1         1,6           Total control landifies         3,1<			
Populy plant and equipment, ed. 4 1845 1856 1857 1859 1850 1850 1850 1850 1850 1850 1850 1850			
Godwill         1270         1271         1878			
Interplies in Order asset         15.1         17.8         18.9         18.0			
Bote saist         5.8         6.13           Italiastes         5.8         7.8         7.8           Italiastes         5.8         8.8         7.8         7.8           Current laulities         6.9         9.0         \$         1.42         7.8         2.0         3.0 <t< td=""><td></td><td></td><td></td></t<>			
Idea listed intempray quity and suckholder's deficit         \$ 888 9         \$ 1,035 6           Lishilities report profusibilities         \$ 9.00 4         \$ 10.20 2			
Page   Page			
Current fabilities         \$ 9.04 \$ 9.02.02.02.02.02.02.02.02.02.02.02.02.02.		\$ 898.9	\$ 1,043.6
Accusal payable         \$ 9.04 \$ 1.29           Accusal payablitis         60.1 70.8           Current portion of debt obligations         50.2 30.5           Current portion of debt obligations         72.8 10.5           Cother current liabilities         72.8 10.5           Other current liabilities         28.9 3 41.38           Deferred tas tability         4.3 4 4.1           Deberred tas tability         63.8 3 679.3           Other liabilities         77.2 8.27           Total liabilities         77.2 10.00           Commitments and contingencies         1.00           Temporary equity         16.1 16.4           Shares sundorized: 20,000,000 as of both June 30, 2024 and December 31, 2023         1.5           Redeemable non-controlling interes         0.0.2         1.0           Consolitoses         0.0.2         0.1           Total temporary equity         0.0.2         0.1           Total temporary equity         0.0.2         0.1           Consolitoses         0.0.1         0.1           Total temporary equity         0.0.2         0.1           Common stock, 50.001 par value         0.0.1         0.1           Shares suntorized: 250,000,000 and 160,000,000 as of June 30, 2024 and December 31, 2023, respectively <td< td=""><td></td><td></td><td></td></td<>			
Accordate fiabilities         60.1         70.8           Current portion of debt obligations         50.2         30.5           Cotract liabilities         72.8         153.5           Other current liabilities         25.9         413.8           Defended as liability         43.3         4.1           Debt obligations         68.3         69.3           Other liabilities         72.2         82.7           Debt obligations         68.0         77.2         82.7           Other liabilities         76.0         10.0         17.95           Total liabilities         76.2         82.7         10.0         17.95           Ober bolligations         6.0         10.0         17.95         12.7         12.			
Current portion of delt bolligations         50.2         30.5           Contract liabilities         72.8         15.35           Other current liabilities         15.8         16.1           Deferred tat, liability         43.3         4.13.           Deferred tat, liability         638.3         679.3           Other Liabilities         70.2         28.27.           Total liabilities         1,009.1         1,179.9           Temporary cuty         Temporary cuty         Temporary cuty         Temporary cuty         Temporary cuty         Temporary cuty         Excelerable non-controlling interest         0.1         0.6           Reclevenable non-controlling interest         0.2         (1.00)         15.4           Total temporary cuty         5.2         0.1         0.1           Total temporary cuty         5.9         15.4           Total temporary cuty         5.0         0.1         0.1           Total temporary cuty         5.0         0.1         0.1           Shares authorized: 250,000,000 and on both june 30, 2024 and December 31, 2023, respectively         5.1         0.1         0.1           Shares authorized: 250,000,000 and 160,000,000 as of June 30, 2024 and December 31, 2023, respectiv	Accounts payable		
Contract labilities         12.8         15.35           Other current liabilities         289.3         41.38           Defered tax liability         4.3         4.1           Debt obligations         68.83         679.3           Other liabilities         7.22         82.7           Other liabilities         7.00         10.00         17.99           Commitments and contingencies         Temper squity         Temper squity         Temper squity         Temper squity         Temper squity         Temper squity         10.10         10.1         16.1         16.4           Shares sixued and outstanding: 61.25 of Series A-3 and 10,000 of Series A-4 as of both June 30, 2024 and December 31, 2023         Temper and outstanding: 61.25 of Series A-3 and 10,000 of Series A-4 as of both June 30, 2024 and December 31, 2023         Temper and outstanding: 61.25 of Series A-3 and 10,000 of Series A-4 as of both June 30, 2024 and December 31, 2023         Temper and outstanding: 61.25 of Series A-3 and 10,000 of Series A-4 as of both June 30, 2024 and December 31, 2023         Temper and outstanding: 61.25 of Series A-3 and 10,000 of Series A-4 as of both June 30, 2024 and December 31, 2023, respectively         Temper and outstanding: 61.25 of Series A-3 and 10,000 of Series A-4 and 10,000 of Seri	Accrued liabilities	60.1	70.8
Other current liabilities         15.8         16.1           Tota current liabilities         289.3         41.3           Deferred tashility         4.3         4.1           Debrest dashily         68.83         679.3           Other liabilities         77.2         82.7           Total Liabilities         1,009.1         1,179.9           Committees and contingencies           Temporary cutiv           Prefer d Stock Series A.3 and Preferred Stock Series A.4, 50.001 par value         16.1         6.10.1         6.10.1         6.10.1<			
Total current liabilities         289.3         413.8           Defer du Iability         4.3         4.1           Debt obligations         638.3         679.3           Other liabilities         77.2         82.7           Total liability         1,009.1         1,179.9           Commitments and contingencies           Temper venity           Preferred Stock Series A-4, 80.001 par value         16.1         16.4           Shares authorized: 20,000,000 as of both June 30, 2024 and December 31, 2023         (2.0         (1.0           Shares sixed and outstanding: 6,125 of Series A-3 and 10,000 of Series A-4 as of both June 30, 2024 and December 31, 2023         (2.0         (1.0           Total temporary equity         (0.2)         (1.0         (1.0           Total temporary equity         0.1         0.1         0.1           Stars suitorized: 25,0000,000 and 16,000,000 as of June 30, 2024 and December 31, 2023, respectively         0.1         0.1           Shares suite: 12,017,923 and 80,722,933 as of June 30, 2024 and December 31, 2023, respectively         3.8         3.8           Shares suite: 12,017,923 and 80,722,933 as of June 30, 2024 and December 31, 2023, respectively         4.6         4.6           Shares suite: 12,017,923 and 80,722,993 as of June 30, 2024 and December 31, 2023, respectively			
Deferred tax liability			
Debt obligations         638.3         679.3           Other labilities         77.2         82.7           Total labilities         1,009.1         1,179.9           Commitments and contingencies         8         1,009.1         1,179.0           Temporary equit         8         16.1         16.4         16.4           Shares stuthorized: 20,000,000 as of both June 30, 2024 and December 31, 2023         8         16.1         16.4         16.4           Shares stude and outstanding: 6,125 of Series A-3 and 10,000 of Series A-4 as of both June 30, 2024 and December 31, 2023         40.0         10.0         10.1           States usine and outstanding: 6,125 of Series A-3 and 10,000 of Series A-4 as of both June 30, 2024 and December 31, 2023         10.0         10.0         10.0         10.0         10.1 </td <td>Total current liabilities</td> <td>289.3</td> <td>413.8</td>	Total current liabilities	289.3	413.8
Other liabilities         77.2         82.7           Total liabilities         1,009.1         1,179.9           Commitments and contingencies         1         1,179.9           Temporary equity         1	Deferred tax liability	4.3	4.1
Total liabilities         1,009.10         1,107.90           Commitments and contingencies           Temporary equits           Experienced Stock Series A.9 and Preferred Stock Series A.4, \$0.001 par value         16.1         16.4           Shares sauthorized: 20,000,000 as of both June 30, 2024 and December 31, 2023         6.0         1.0           Redeemable non-controlling interest         6.0         2.0         1.0           Redeemable non-controlling interest         6.0         2.0         1.0           Total temporary equit         6.0         2.0         1.0           States instructed: 250,000,000 and 160,000,000 as of June 30, 2024 and December 31, 2023, respectively         5.0         5.0         0.0         0.1         0.1         0.1         0.1         0.1         0.1         0.1         0.1         0.1         0.1         0.1         0.1         0.1         0.1         0.1         0.1         0.1         0.1         0.0<			
Commitments and contingencies   Streep quity   Startes quality   Startes quality			
Temporary equity         16.1         16.4	Total liabilities	1,009.1	1,179.9
Preferred Stock Series A-3 and Preferred Stock Series A-4, \$0.001 par value         16.1         16.4           Shares authorized: 20,000,000 as of both June 30, 2024 and December 31, 2023         30.000 as of both June 30, 2024 and December 31, 2023         30.000 as of both June 30, 2024 and December 31, 2023         40.000 as of both June 30, 2024 and December 31, 2023         40.000 as of both June 30, 2024 and December 31, 2023, respectively         50.5         5	Commitments and contingencies		
Shares authorized: 20,000,000 as of both June 30, 2024 and December 31, 2023         Shares issued and outstanding: 6,125 of Series A-3 and 10,000 of Series A-4 as of both June 30, 2024 and December 31, 2023         Redeemable non-controlling interest       (0.2)       (1.0)         Total temporary equity       15.9       15.4         Stockholders' deficit       0.1       0.1       0.1         Shares authorized: 250,000,000 and 160,000,000 as of June 30, 2024 and December 31, 2023, respectively         Shares issued: 132,017,923 and 80,722,983 as of June 30, 2024 and December 31, 2023, respectively         Shares outstanding: 130,529,931 and 79,234,991 as of June 30, 2024 and December 31, 2023, respectively         Additional paid-in capital       348.3       388.2         Treasury stock, at cost: 1,487,992 shares as of both June 30, 2024 and December 31, 2023, respectively         Accumulated deficit       (490.3)       (487.3)         Accumulated deficit       (490.3)       (487.3)         Accumulated officit       (110)       (11.1)         Total INNOVATE Corp. stockholders' deficit       (129.0)       (15.5)         Non-contolling interest       (126.0)       (15.5)         Total stockholders' deficit       (126.1)       (15.17)	Temporary equity		
Shares issued and outstanding: 6,125 of Series A-3 and 10,000 of Series A-4 as of both June 30, 2024 and December 31, 2023         (0.2)         (1.0)           Redeemable non-controlling interest         15.9         15.4           Stockholders' deficit	Preferred Stock Series A-3 and Preferred Stock Series A-4, \$0.001 par value	16.1	16.4
Redeemable non-controlling interest         (0.2)         (1.0)           Total temporary equity         15.9         15.4           Stockbotders' deficit         ————————————————————————————————————	Shares authorized: 20,000,000 as of both June 30, 2024 and December 31, 2023		
Total temporary equity         15.9         15.4           Stockholder's deficit         Common stock, \$0.001 par value         0.1         0.1           Shares authorized: 250,0000,000 and 160,000,000 as of June 30, 2024 and December 31, 2023, respectively         Shares issued: 132,017,923 and 80,722,983 as of June 30, 2024 and December 31, 2023, respectively           Shares outstanding: 130,529,931 and 79,234,991 as of June 30, 2024 and December 31, 2023, respectively         348.3         328.2           Treasury stock, at cost: 1,487,992 shares as of both June 30, 2024 and December 31, 2023         (5.4)         (5.4)         (5.4)           Accumulated deficit         (490.3)         (487.3)         (487.3)           Accumulated of their comprehensive loss         (1.1)         (1.1)           Total INNOVATE Corp. stockholders' deficit         (19.0)         (165.5)           Non-contolling interest         (22.9)         13.8           Total stockholders' deficit         (126.1)         (15.17)	Shares issued and outstanding: 6,125 of Series A-3 and 10,000 of Series A-4 as of both June 30, 2024 and December 31, 2023		
Stockholders' deficit         8.0.1         0.1         0.1           Common stock, \$0.001 par value         0.1         0.1           Shares suthorized: 250,000,000 and 160,000,000 as of June 30, 2024 and December 31, 2023, respectively         3.00         3.00           Shares sutstanding: 130,529,931 and 79,234,991 as of June 30, 2024 and December 31, 2023, respectively         3.82.2         3.83.3         3.82.2           Additional paid-in capital         (5.4)         (5.4)         (5.4)           A cecumulated deficit         (490.3)         (487.3)           A cecumulated officit         (1.1)         (1.1)           Total INNOVATE Corp. stockholders' deficit         (19.0)         (16.5)           Non-controlling interest         (22.9)         1.38           Total stockholders' deficit         (126.1)         (15.17)	Redeemable non-controlling interest	(0.2	(1.0)
Common stock, \$0.001 par value         0.1         0.1           Shares authorized: 250,000,000 and 160,000,000 as of June 30, 2024 and December 31, 2023, respectively         362         362           Shares instanding: 130,529,931 and 79,234,991 as of June 30, 2024 and December 31, 2023, respectively         348.3         328.2           Additional paid-in capital         (5.4)         (5.4)           Treasury stock, at cost: 1,487,992 shares as of both June 30, 2024 and December 31, 2023         (487.3)         (487.3)           Accumulated deficit         (490.3)         (487.3)         (487.3)           Accumulated other comprehensive loss         (1.7)         (1.1)           Total INNOVATE Corp. stockholders' deficit         (149.0)         (165.5)           Non-controlling interest         (22)         13.8           Total stockholders' deficit         (126.1)         (151.7)	Total temporary equity	15.9	15.4
Shares authorized: 250,000,000 and 160,000,000 as of June 30, 2024 and December 31, 2023, respectively         Shares issued: 132,017,923 and 80,722,983 as of June 30, 2024 and December 31, 2023, respectively         Additional paid-in capital       348.3       328.2         Treasury stock, at cost: 1,487,992 shares as of both June 30, 2024 and December 31, 2023       (5.4)       (6.4)         Accumulated deficit       (490.3)       (487.3)         Accumulated other comprehensive loss       (1.1)       (1.1)         Total INNOVATE Corp. stockholders' deficit       (199.0)       (186.5)         Non-controlling interest       (199.0)       (165.5)         Total stockholders' deficit       (199.0)       (199.0)       (180.5)         Total stockholders' deficit       (199.0)       (180.5)         Total stockholders' deficit       (199.0)       (199.0)       (199.0)       (199.0)       (199.0)       (199.0)       (190.0)       (190.0)       (190.0)       (190.0)       (190.0)       (190.0) <th< td=""><td>Stockholders' deficit</td><td></td><td></td></th<>	Stockholders' deficit		
Shares issued: 132,017,923 and 80,722,983 as of June 30, 2024 and December 31, 2023, respectively         Shares outstanding: 130,529,931 and 79,234,991 as of June 30, 2024 and December 31, 2023, respectively         Additional paid-in capital       348.3       328.2         Treasury stock, at cost: 1,487,992 shares as of both June 30, 2024 and December 31, 2023       (5.4)       (6.4)       (5.4)         Accumulated officit       (490.3)       (487.3)         Accumulated other comprehensive loss       (1.1)	Common stock, \$0.001 par value	0.1	0.1
Shares outstanding: 130,529,931 and 79,234,991 as of June 30, 2024 and December 31, 2023, respectively       38.3       328.2         Additional paid-in capital       (5.4)       (5.4)         Treasury stock, at cost: 1,487,992 shares as of both June 30, 2024 and December 31, 2023       (487.3)         Accumulated deficit       (490.3)       (487.3)         Accumulated other comprehensive loss       (1.7)       (1.1)         Total INNOVATE Corp. stockholders' deficit       (19.0)       (165.5)         Non-controlling interest       22.9       13.8         Total stockholders' deficit       (126.1)       (151.7)	Shares authorized: 250,000,000 and 160,000,000 as of June 30, 2024 and December 31, 2023, respectively		
Additional paid-in capital       348.3       328.2         Treasury stock, at cost: 1,487,992 shares as of both June 30, 2024 and December 31, 2023       (5.4)       (5.4)         Accumulated deficit       (490.3)       (487.3)         Accumulated comprehensive loss       (1.7)       (1.1)         Total INNOVATE Corp. stockholders' deficit       (129.)       13.8         Non-controlling interest       (126.1)       (151.7)	Shares issued: 132,017,923 and 80,722,983 as of June 30, 2024 and December 31, 2023, respectively		
Treasury stock, at cost: 1,487,992 shares as of both June 30, 2024 and December 31, 2023         (5.4)         (5.4)           Accumulated deficit         (490.3)         (487.3)           Accumulated other comprehensive loss         (1.7)         (1.1)           Total INNOVATE Corp. stockholders' deficit         (149.0)         (165.5)           Non-controlling interest         22.9         13.8           Total stockholders' deficit         (126.1)         (151.7)	Shares outstanding: 130,529,931 and 79,234,991 as of June 30, 2024 and December 31, 2023, respectively		
Accumulated deficit         (490.3)         (487.3)           Accumulated other comprehensive loss         (1.7)         (1.1)           Total INNOVATE Corp. stockholders' deficit         (149.0)         (165.5)           Non-controlling interest         22.9         13.8           Total stockholders' deficit         (126.1)         (151.7)	Additional paid-in capital	348.3	328.2
Accumulated other comprehensive loss         (1.7)         (1.1)           Total INNOVATE Corp. stockholders' deficit         (149.0)         (165.5)           Non-controlling interest         22.9         13.8           Total stockholders' deficit         (126.1)         (151.7)	Treasury stock, at cost: 1,487,992 shares as of both June 30, 2024 and December 31, 2023	(5.4	(5.4)
Total INNOVATE Corp. stockholders' deficit         (149.0)         (165.5)           Non-controlling interest         22.9         13.8           Total stockholders' deficit         (126.1)         (151.7)	Accumulated deficit	(490.3	) (487.3)
Non-controlling interest         22.9         13.8           Total stockholders' deficit         (126.1)         (151.7)	Accumulated other comprehensive loss	(1.7	) (1.1)
Non-controlling interest         22.9         13.8           Total stockholders' deficit         (126.1)         (151.7)	Total INNOVATE Corp. stockholders' deficit	(149.0	
Total stockholders' deficit         (126.1)         (151.7)	Non-controlling interest		
	Total stockholders' deficit	(126.1	(151.7)
	Total liabilities, temporary equity and stockholders' deficit		

# INNOVATE CORP. RECONCILIATION OF NET INCOME (LOSS) TO ADJUSTED EBITDA (Unaudited)

(in millions)	Three Months Ended June 30, 2024										
	Infrastructure	Life Sciences	Spectrum	Non-Operating Corporate	Other and Eliminations	INNOVATE					
Net income (loss) attributable to INNOVATE Corp.	\$ 21.0	\$ (3.8)	\$ (5.0)	\$ 2.1	\$ 0.1	\$ 14.4					
Adjustments to reconcile net income (loss) to Adjusted EBITDA:											
Depreciation and amortization	2.9	0.1	1.3	0.1	_	4.4					
Depreciation and amortization (included in cost of revenue)	3.8	0.1	_	_	_	3.9					
Other operating (income) loss	(10.5)	_	0.1	(0.1)	_	(10.5)					
Interest expense	2.0	1.0	3.4	10.1	_	16.5					
Other (income) expense, net	(0.3)	(0.3)	2.1	(1.6)	(0.1)	(0.2)					
Income tax expense (benefit)	10.9	_	_	(13.4)	_	(2.5)					
Non-controlling interest	2.0	(2.0)	(0.5)	_	_	(0.5)					
Share-based compensation expense	_	0.1	_	0.3	_	0.4					
Restructuring and exit costs	0.7	_	_	_	_	0.7					
Acquisition and disposition costs	_	_	0.1	_	_	0.1					
Adjusted EBITDA	\$ 32.5	\$ (4.8)	\$ 1.5	\$ (2.5)	s —	\$ 26.7					

(in millions)	Three Months Ended June 30, 2023										
	Infrastructure	Life Sciences	Spectrum	Non-Operating Corporate	Other and Eliminations	INNOVATE					
Net income (loss) attributable to INNOVATE Corp.	\$ 7.0	\$ (2.9)	\$ (5.3)	\$ (8.2)	\$ (0.5)	\$ (9.9)					
Adjustments to reconcile net income (loss) to Adjusted EBITDA:											
Depreciation and amortization	4.1	0.1	1.3	0.1	_	5.6					
Depreciation and amortization (included in cost of revenue)	4.0	0.1	_	_	_	4.1					
Other operating loss	0.1	_	_	_	_	0.1					
Interest expense	3.4	0.7	3.4	8.8	_	16.3					
Other (income) expense, net	(0.3)	(0.1)	1.9	(1.9)	0.1	(0.3)					
Income tax expense (benefit)	3.8	_	_	(2.6)	_	1.2					
Non-controlling interest	0.7	(1.9)	(0.6)	_	_	(1.8)					
Share-based compensation expense	_	0.1	_	0.6	_	0.7					
Restructuring and exit costs	0.5	_	_	_	_	0.5					
Acquisition and disposition costs	0.2	_	0.1	(0.2)	(0.1)	_					
Adjusted EBITDA	\$ 23.5	\$ (3.9)	\$ 0.8	\$ (3.4)	\$ (0.5)	\$ 16.5					

# INNOVATE CORP. RECONCILIATION OF NET INCOME (LOSS) TO ADJUSTED EBITDA (Unaudited)

(in millions)		Six Months Ended June 30, 2024											
		Infrastructure	Life Sciences	Spectrum	Non-Operating Corporate	Other and Eliminations	INNOVATE						
Net income (loss) attributable to INNOVATE Corp.	\$	25.4 \$	(8.3)	\$ (9.8)	\$ (10.4)	\$ 0.1 S	(3.0)						
Adjustments to reconcile net income (loss) to Adjusted EBITDA:													
Depreciation and amortization		5.9	0.2	2.6	0.1	_	8.8						
Depreciation and amortization (included in cost of revenue)		7.8	0.1	_	_	_	7.9						
Other operating (income) loss		(8.9)	_	0.1	0.2	_	(8.6)						
Interest expense		4.7	1.9	6.8	20.3	_	33.7						
Other (income) expense, net		(1.1)	1.7	4.1	(3.6)	(0.1)	1.0						
Income tax expense (benefit)		13.4	_	_	(12.6)	_	0.8						
Non-controlling interest		2.4	(4.8)	(0.8)	_	_	(3.2)						
Share-based compensation expense		_	0.2	_	0.6	_	0.8						
Restructuring and exit costs		1.2	_	_	_	_	1.2						
Acquisition and disposition costs		_	_	0.1	_	_	0.1						
Adjusted ERITDA	S	50.8 S	(9.0)	S 3.1	\$ (5.4)	s – s	39.5						

(in millions)	Six Months Ended June 30, 2023										
		Infrastructure		Life Sciences	S	pectrum	Non-Op	erating Corporate	Other and Eliminations		INNOVATE
Net income (loss) attributable to INNOVATE Corp.	\$	9.0	\$	(5.7)	\$	(10.3)	S	(20.1)	\$ 8.2	\$	(18.9)
Adjustments to reconcile net income (loss) to Adjusted EBITDA:											
Depreciation and amortization		9.0		0.2		2.6		0.1	_		11.9
Depreciation and amortization (included in cost of revenue)		7.9		0.1		_		_	_		8.0
Other operating income		_		_		(0.3)		_	_		(0.3)
Interest expense		6.8		1.2		6.6		17.3	_		31.9
Other (income) expense, net		(0.5)		(4.0)		3.7		(3.5)	(12.5)		(16.8)
Income tax expense (benefit)		4.9		_		_		(1.6)	(1.2)		2.1
Non-controlling interest		0.9		(3.8)		(1.2)		_	3.3		(0.8)
Share-based compensation expense		_		0.3		_		0.9	_		1.2
Restructuring and exit costs		1.0		_		_		_	_		1.0
Acquisition and disposition costs		0.8		_		0.1		_	1.2		2.1
Adjusted EBITDA	\$	39.8	\$	(11.7)	S	1.2	S	(6.9)	\$ (1.0)	\$	21.4



# **INNOVATE** Corp.

# **Q2 2024 Earnings Release Supplement**

August 7, 2024

INNOVATE Corp. TM 2024

# Safe Harbor Disclaimers



#### Cautionary Statement Regarding Forward-Looking Statements

Safe Harbor Statement under the Private Securities Litigation Reform Act of 1995. This presentation contains, and certain oral statements made by our representatives from time to time may contain, "forward-looking statements." Generally, forward-looking statements include information describing actions, events, results, strategies and expectations and are generally identifiable by use of the words "believes," expects, "intends," "anticipates," "plans," "seeks," "estimates," "projects," "may," "will," "could," "might," or "continues" or similar expressions. Such forward-looking statements are based on current expectations and inherently involve certain risks, assumptions and uncertainties. The forward-looking statements in this presentation include, without limitation, any statements regarding INNOVATE's plans and expectations for future growth and ability to capitalize on potential opportunities, the achievement of INNOVATE's strategic objectives, expectations for performance of new projects and realization of revenue from the backlog at DBM follow), anticipated success from the continued sale of new products in the Life Sciences segment, possible developments regarding the FDA approval process at MediBeacon, anticipated performance of new channels and LPTV frequencies, expanded uses for LPTV channels in the Spectrum segment and the potential deployment of datacasting, anticipated agreements in the Spectrum segment with public broadcast networks, anticipated 5G broadcasting opportunities in the Spectrum segment, anticipated developments regarding Federal Communications Commission approval to convert existing station to 5G broadcast, our intentions to regain compliance with the NYSE's continued listing standards, and changes in macroeconomic and market conditions and market volatility, including interest rates, the value of securities and other financial assets, and the impact of such changes and volatility on INNOVATE's financial position. Such statements are based on the beliefs and assumptions of INNOVATE's m

The Company believes these judgments are reasonable, but these statements are not guarantees of performance, results or the creation of stockholder value and the Company's actual results could differ materially from those expressed or implied in the forward-looking statements due to a variety of important factors, both positive and negative, including those that may be identified in subsequent statements and reports filed with the Securities and Exchange Commission ('SEC'), including in our reports on Forms 10-K, 10-Q, and 8-K. Such important factors include, without limitation: our dependence on distributions from our subsidiaries to fund our operations and payments on our obligations; the impact of on our business and financial condition of our substantial indebtedness and any significant additional indebtedness and other financing obligations we may incur; our dependence on the retaining and recruitment of key personnel; volatility in the trading price of our common stock; the impact of potential supply chain disruptions, labor shortages and increases in overall price levels, including in transportation costs; interest rate environment; developments relating to the ongoing hostilities in Ukraine and Israel; increased competition in the markets in which our operating segments conduct their businesses; our ability to successfully identify any strategic acquisitions or business opportunities; uncertain global economic conditions in the markets in which our operating segments conduct their businesses; changes in regulations and tax laws; covenant noncompliance risk; tax consequences associated with our acquisition, holding and disposition of target companies and assets; the ability of our operating segments to attract and retain customers; our expectations regarding the timing, extent and effectiveness of our cost reduction initiatives and management's ability to moderate or control discretionary spending; our expectations and timing with respect to any strategic dispositions and sales of our operating subsidiar

Although INNOVATE believes its expectations and assumptions regarding its future operating performance are reasonable, there can be no assurance that the expectations reflected herein will be achieved. These risks and other important factors discussed under the caption "Risk Factors" in our most recent Annual Report on Form 10-K filed with the SEC, and our other reports filed with the SEC could cause actual results to differ materially from those indicated by the forward-looking statements made in this presentation.

You should not place undue reliance on forward-looking statements. All forward-looking statements attributable to INNOVATE or persons acting on its behalf are expressly qualified in their entirety by the foregoing cautionary statements. All such statements speak only as of the date made, and unless legally required, INNOVATE undertakes no obligation to update or revise publicly any forward-looking statements, whether as a result of new information, future events or otherwise.

INNOVATE Corp. ™ 2024

# Safe Harbor Disclaimers



#### Non-GAAP Financial Measures

In this earnings release supplement, INNOVATE refers to certain financial measures that are not presented in accordance with U.S. generally accepted accounting principles ("GAAP"), including Total Adjusted EBITDA (excluding discontinued operations, if applicable) and Adjusted EBITDA for its operating segments. In addition, other companies may define Adjusted EBITDA differently than we do, which could limit its usefulness.

#### Adjusted FRITDA

Adjusted EBITDA
Management believes that Adjusted EBITDA provides investors with meaningful information for gaining an understanding of our results as it is frequently used by the financial community to provide insight into an organization's operating trends and facilitates comparisons between peer companies, since interest, taxes, depreciation, amortization and the other items listed in the definition of Adjusted EBITDA below can differ greatly between organizations as a result of differing capital structures and tax strategies. Adjusted EBITDA can also be a useful measure of a company's ability to service debt. While management believes that non-U.S. GAAP measurements are useful supplemental information, such adjusted results are not intended to replace our U.S. GAAP financial results. Using Adjusted EBITDA as a performance measure has inherent limitations as an analytical tool as compared to net income (loss) or other U.S. GAAP financial measures, as this non-GAAP measure excludes certain items, including items that are recurring in nature, which may be meaningful to investors. As a result of the exclusions, Adjusted EBITDA should not be considered in isolation and does not purport to be an alternative to net income (loss) or other U.S. GAAP financial measures as a measure of our operating performance.

The calculation of Adjusted EBITDA, as defined by us, consists of Net income (loss) attributable to INNOVATE Corp., excluding: discontinued operations, if applicable; depreciation and amortization; other operating (income) loss, which is inclusive of (gain) loss on sale or disposal of assets, lease termination costs, (gains) losses on lease modifications, asset impairment expense and FCC reimbursements; interest expense; other (income) expense, net; income tax expense (benefit); non-controlling interest; share-based compensation expense; restructuring and exit costs; and acquisition and disposition costs.

#### Third Party Sources

Third party information presented in this earnings release supplement is based on sources we believe to be reliable; however, there can be no assurance information so presented will prove accurate in whole or in part.

3

# Second Quarter 2024 and Recent Highlights



Strong performance across all three operating segments drove earnings results in the second quarter.

- DBM Global Inc. ("DBM Global") delivered strong year-over-year growth in the second quarter, achieving net income attributable to INNOVATE Corp. of \$21.0 million and adjusted EBITDA of \$32.5 million.
- DBM Global redeemed its intercompany \$41.8 million DBM Global Series A Preferred Stock from DBM Global Intermediate Holdco Inc. ("DBMGi") on June 28, 2024 for \$41.8 million in cash, which was remitted to INNOVATE Corp. DBMGi is a 100% owned subsidiary of INNOVATE Corp.
- R2 Technologies once again broke sales and revenue records in North America.
- MediBeacon continues to work through their substantive review of the kidney monitoring program with the FDA.
- Broadcasting continues to see revenue, net income and adjusted EBITDA growth driven by the launch of new networks and continued cost-cutting efforts.

INNOVATE Corp. ™ 2024

# **Segment Highlights**





# Infrastructure Highlights

- Reported backlog of \$0.8B and total adjusted backlog<sup>(1)</sup> of \$1.0B.
- Expanded gross margin and Adjusted EBITDA margin over the prior year period.
- Remain active from a project bidding perspective.



# **Life Sciences Highlights**



 Achieved a 200% increase in system unit sales growth yearover-year and record high system sales in North America for third consecutive quarter.

Working through the substantive

review of the kidney monitoring

# MediBeacon

program with the FDA.



# **Spectrum Highlights**

- New network launches and continued cost-cutting efforts drove growth in the quarter.
- Continue to work with Public Media Venture Group ("PMVG") to advance collaborative efforts with PBS stations in ATSC 3.0 and datacasting.
- Continue to work with Qualcomm to explore potential for 5G broadcasting in the U.S.
- Selectively adding stations in markets with no coverage.

Adjusted Backlog takes into consideration awarded, but not yet signed contracts.

INNOVATE Corp. ™ 2024

5

# **Q2 2024 QTD Financial Highlights**



Revenue		
(\$ millions)	2Q24	2Q23
Infrastructure	\$ 305.2	\$ 362.4
Life Sciences	1.7	0.7
Spectrum	6.2	5.7
Consolidated INNOVATE	\$ 313.1	\$ 368.8

	2Q	24	20	23			
(\$ millions)	NI <sup>(1)</sup>		ijusted ITDA <sup>(2)</sup>		NI <sup>(1)</sup>	Ad EB	justed ITDA <sup>(2)</sup>
Infrastructure	\$ 21.0	\$	32.5	\$	7.0	\$	23.5
Life Sciences	(3.8)		(4.8)		(2.9)		(3.9
Spectrum	(5.0)		1.5		(5.3)		0.8
Non-Operating Corporate	2.1		(2.5)		(8.2)		(3.4
Other & Eliminations	0.1		-		(0.5)		(0.5
Consolidated INNOVATE	\$ 14.4	\$	26.7	\$	(9.9)	\$	16.5

- Consolidated Q2 Results

  Revenue docreased \$55.7% or 15.1% driven by our Infrastructure segment, which was partially offset by increases at our Life Sciences and Spectrum segments. The decrease at our Life Sciences was primarily driven by the timing and size of projects at Banker Sheel and DBMG's commercial structure stellar fasterization and eraction business, both of which that decreased activity in the comparable period on certain large commercial controllar periods that an increase in project work. The increases at our Life Sciences segment was primarily due to incremental unit sales from the launch of the Glacial fix paytern in the second half of 2023 and an increase in Glacial R run in Sold compared to the prior year period. The increase at our Spectrum segment was primarily driven by network itsurches and expanded coverage with existing customers.

  Net Increase at Historia Science (1997) and the science of the scien
- Adjusted EBITDA<sup>(2)</sup> increased by \$10.2M to \$26.7M driven by all of our segments with the exception of our Life Sciences segment as a result of timing of previously unrecognized losses.

- Adjusted EBITDA<sup>(7)</sup> up \$9.0M year-over-year primarily driven by higher margins on cartain large commercial construction projects that are now at or near
  completion in the current period at DBMG's commercial structural steel fabrication and erection business. This increase was apartially offset by a decrease in
  margins at Banker Steel due to liming of completion of a large commercial construction project and an increase in recruining SGSA expenses primarily as a result
  of an increase in compensation-related expenses and accounting-related costs, partially offset by a decrease in legal and consulting fees.
- Reported and adjusted<sup>(i)</sup> backlog of \$0.8B and \$1.0B, respectively, compared to reported and adjusted<sup>(i)</sup> backlog of \$1.1B and \$1.2B, respectively, at December 31, 2023.

- Revenue of \$1.7M driven by R2, which is up \$1.0M or 142.9%, primarily due to incremental unit sales from the launch of the Glacial fx system in the se of 2023 and an increase in Glacial Rx units sold compared to the prior year period.
- Adjusted EBITDA<sup>(2)</sup> losses up \$0.9M year-over-year primarily due to an increase in losses from MediBeacon as a result of additional conventible note investments in MediBeacon by Pansend during the three months ended June 30, 2024, which increased Pansend's basis in MediBeacon by \$1.1 million and led to Pansend recognizing \$1.1 million of equity method losses which were previously unrecognized. Pansend made no convertible note investments during the comparable period.

- Spectrum

  Net Loss of \$5.0M<sup>(1)</sup>
- Adjusted EBITDA<sup>(2)</sup> up \$0.7M year-over-year primarily due to an increase in revenue driven by network launches and expanded coverage with existing
  customers, which was partially offset by the termination of a number of smaller networks and individual markets subsequent to the comparable period.

#### Other & Eliminations

Adjusted EBITDA<sup>(2)</sup> losses down \$0.5M driven primarily by unrepeated severance related expense at TIC Holdco, Inc. in the previous period.

Second Quarter Consolidated Revenue and Adjusted EBITDA<sup>(2)</sup> of \$313.1 million and \$26.7 million, respectively

INNOVATE Corp. ™ 2024

6

# Segment Highlights - Infrastructure

DBM Global ("DBM")



2Q23

362.4

7.0

23.5

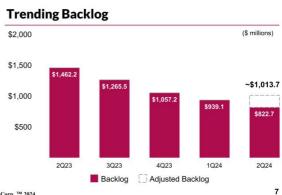
# Overview

- 15.8% revenue decrease driven by the timing and size of projects at Banker Steel and DBMG's commercial structural steel fabrication and erection business, both of which had increased activity in the comparable period on certain large commercial construction projects that are now at or near completion in the current period. This was partially offset by an increase at the industrial maintenance and repair business as a result of an increase in project work.
- maintenance and repair business as a result of an increase in project work.

  Adjusted EBITDA<sup>(2)</sup> increase was primarily driven by higher margins on certain large commercial construction projects that are now at or near completion in the current period at DBMG's commercial structural steel fabrication and erection business. This increase was partially offset by a decrease in margins at Banker Steel due to timing of completion of a large commercial construction project and an increase in recurring SGAB expenses primarily as a result of an increase in compensation-related expenses and accounting-related costs, partially offset by a decrease in legal and consulting fees.
- Reported backlog was \$0.8B and adjusted backlog, which takes into consideration awarded but not yet signed contracts, was \$1.0B.

# **Near-Term Focus**

- Convert backlog to revenue and remain steadfast in assessing opportunities as they come to market.
- Opportunities in industrial and modularization sectors of the market.
- Continues to see sizable projects and opportunity in the market and its pipeline for 2025.



2Q24

\$

305.2 \$

21.0

32.5 \$

INNOVATE Corp. ™ 2024

**Financials** 

Adjusted EBITDA (2)

(\$ millions)

Revenue Net Income<sup>(1)</sup>

<sup>(1)</sup> Net income attributable to INNOVATE Corp.
(2) See Appendix for reconciliation of Non-GAAP to U.S. GAAP.
All data as of June 30, 2024 unless otherwise noted.

# **Segment Highlights - Life Sciences**

Pansend Life Sciences ("Pansend")



# **R2 Technologies**



# MediBeacon<sup>(2)</sup>

MediBeacon

- R2 grew revenue 143% over the prior year quarter.
- R2 experienced 200% year-over-year increase in North America system unit sales.
- 170% increase in patients treated.
- <u>53%</u> increase in average monthly utilization per Glacial provider.
- MediBeacon continues to work through their substantive review of the kidney monitoring program with the FDA.
- Landmark peer-reviewed publication in Kidney International in July 2024 describes broadly the Company's technology as a reference standard for the measurement of GFR (kidney function)(3)

# Summary of Investments(1)

Company	Investment to Date	Equity %	Fully Diluted %
R2 Technologies	\$64.5M	81.4%	73.1%
MediBeacon	\$36.5M	46.0%	40.1%
Genovel	\$4.1M	80.0%	75.2%
Triple Ring	\$0.9M	7.2%	1.9%
Scaled Cell Solutions	\$0.9M	20.1%	20.1%

<sup>(1)</sup> Investment-to-date totals and equity ownership percentages are as of June 30, 2024.

(2) MediBeacon agents and devices are not approved for human use by any regulatory ag (3) https://www.kidney-international.org/article/S0085-2538/24)00455-1/fulltext

INNOVATE Corp. ™ 2024

8

# Segment Highlights - Spectrum

HC2 Broadcasting ("Broadcasting")



# Overview

- Free TV launched their third network, Defy, with HC2 providing broadcast distribution across 60% of the U.S. Launched new channels Salem Media and First TV.
- Continues to work with PMVG to advance our collaborative efforts with PBS stations across the country in ATSC 3.0 and datacasting.
- Working closely with Qualcomm, among other companies, to explore potential opportunities in the United States.
- Selectively add stations in markets where we have had no coverage and have filed to acquire a station in Monterey, CA, K09AAF, which will strengthen our statewide coverage in California.

# **Near-Term Focus**

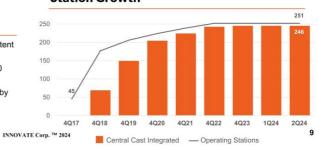
- Continue business development and sign up large content providers.
- Continue to actively explore opportunities related to ATSC 3.0 and 5G broadcast TV.
- Take advantage of recently announced regulatory incentives by the FCC for low power and Class A TV stations.

(1) Net loss attributable to INNOVATE Corp.
(2) See Appendix for reconciliation of Non-GAAP to U.S. GAAP.



Revenue	\$ 6.2	\$ 5.7
Net Loss <sup>(1)</sup>	\$ (5.0)	\$ (5.3)
Adjusted EBITDA (2)	\$ 1.5	\$ 0.8

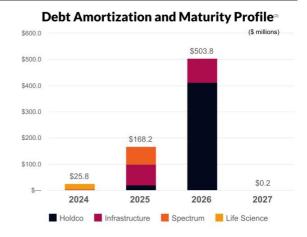
# **Station Growth**



# **Current Credit Picture**



(\$ millions)	Maturity	J	un-24	0	ec-23
8.50% Senior Secured Notes	2026	\$	330.0	\$	330.0
7.50% Convertible Senior Notes	2026		51.8		51.8
Line of Credit	2025		20.0		20.0
CGIC Unsecured Note	2026		31.0		35.1
Infrastructure Debt	Various		173.8		198.8
Spectrum Debt	2025		69.7		69.7
Life Science Debt	2024		21.7		17.4
<b>Total Principal Outstanding</b>		\$	698.0	\$	722.8
Unamortized OID and DFC			(9.5)		(13.0)
Total Debt		\$	688.5	\$	709.8
Cash & Cash Equivalents(3)			80.2		80.8
Net Debt		\$	608.3	\$	629.0



INNOVATE Corp. ™ 2024

10

<sup>(1)</sup> Debt Maturity Profile excludes Preferred Stock and operating leases
(2) Debt Amortization and Maturity Profile chart presents debt annual amortization and maturity pa
(3) Excludes restricted cash



# **Appendix**

# **Select GAAP Financials & Non-GAAP Reconciliations**

INNOVATE Corp. ™ 2024

# **INNOVATE Selected GAAP Financials**

Income Statement - Unaudited



(in millions)	Three Month	s Ended June 30,	Six Months Ended June 30,			
	2024	2023	2024	2023		
Revenue	\$ 313.	\$ 368.8	\$ 628.3	\$ 686.7		
Cost of revenue	247.5	316.2	514.1	590.5		
Gross profit	65.6	52.6	114.2	96.2		
Operating expenses:						
Selling, general and administrative	42.9	41.1	82.4	82.8		
Depreciation and amortization	4.4	5.6	8.8	11.9		
Other operating (income) loss	(10.5	5) 0.1	(8.6)	(0.3)		
Income from operations	28.8	5.8	31.6	1.8		
Other (expense) income:						
Interest expense	(16.5	(16.3)	(33.7)	(31.9)		
Loss from equity investees	(1.	(0.3)	(2.3)	(4.3)		
Other income (expense), net	0.2	0.3	(1.0)	16.8		
Income (loss) from operations before income taxes	11.4	(10.5)	(5.4)	(17.6)		
Income tax benefit (expense)	2.5	(1.2)	(0.8)	(2.1)		
Net income (loss)	13.9	(11.7)	(6.2)	(19.7)		
Net loss attributable to non-controlling interests and redeemable non-controlling interests	0.5	5 1.8	3.2	0.8		
Net income (loss) attributable to INNOVATE Corp.	14.4	(9.9)	(3.0)	(18.9)		
Less: Preferred dividends	0.0	0.6	0.6	1.8		
Net income (loss) attributable to common stockholders and participating preferred stockholders	\$ 14.	\$ (10.5)	\$ (3.6)	\$ (20.7)		

INNOVATE Corp. ™ 2024

12





(in millions)	Three Months Ended June 30, 2024										
	Infras	tructure	Life Sciences	Spe	ectrum	Non-Operating Corporate	Other and Eliminations	INNOVATE			
Net income (loss) attributable to INNOVATE Corp.	\$	21.0	\$ (3.8)	S	(5.0)	\$ 2.1	\$ 0.1	\$ 14.4			
Adjustments to reconcile net income (loss) to Adjusted EBITDA:											
Depreciation and amortization		2.9	0.1		1.3	0.1	_	4.4			
Depreciation and amortization (included in cost of revenue)		3.8	0.1		_	_		3.9			
Other operating (income) loss		(10.5)	-		0.1	(0.1)	_	(10.5)			
Interest expense		2.0	1.0		3.4	10.1	1-0	16.5			
Other (income) expense, net		(0.3)	(0.3)		2.1	(1.6)	(0.1)	(0.2)			
Income tax expense (benefit)		10.9	_		_	(13.4)	_	(2.5)			
Non-controlling interest		2.0	(2.0)		(0.5)	_	_	(0.5)			
Share-based compensation expense		_	0.1		_	0.3	_	0.4			
Restructuring and exit costs		0.7	_		_	_	_	0.7			
Acquisition and disposition costs		_			0.1	_	_	0.1			
Adjusted EBITDA	\$	32.5	\$ (4.8)	\$	1.5	\$ (2.5)	s –	\$ 26.7			





(in millions)	Six Months Ended June 30, 2024										
	Infras	tructure	Life Sciences		Spectrum		perating orate	Other and Eliminations	INN	IOVATE	
Net income (loss) attributable to INNOVATE Corp.	\$	25.4	\$ (8.3)	\$	(9.8)	\$	(10.4)	\$ 0.1	\$	(3.0)	
Adjustments to reconcile net income (loss) to Adjusted EBITDA:											
Depreciation and amortization		5.9	0.2		2.6		0.1	_		8.8	
Depreciation and amortization (included in cost of revenue)		7.8	0.1		_		_	_		7.9	
Other operating (income) loss		(8.9)			0.1		0.2			(8.6)	
Interest expense		4.7	1.9		6.8		20.3	_		33.7	
Other (income) expense, net		(1.1)	1.7		4.1		(3.6)	(0.1)		1.0	
Income tax expense (benefit)		13.4	_		_		(12.6)	9-0		0.8	
Non-controlling interest		2.4	(4.8)		(0.8)			_		(3.2)	
Share-based compensation expense		-	0.2		-		0.6	-		0.8	
Restructuring and exit costs		1.2	_		255		_			1.2	
Acquisition and disposition costs		_	7—7		0.1		_	- :		0.1	
Adjusted EBITDA	\$	50.8	\$ (9.0)	\$	3.1	\$	(5.4)	s —	\$	39.5	





(in millions)		т	hree Months End	ded June 30, 2023		
	Infrastructure	Life Sciences	Spectrum	Non-Operating Corporate	Other and Eliminations	INNOVATE
Net income (loss) attributable to INNOVATE Corp.	\$ 7.0	\$ (2.9)	\$ (5.3)	\$ (8.2)	\$ (0.5)	\$ (9.9)
Adjustments to reconcile net income (loss) to Adjusted EBITDA:						
Depreciation and amortization	4.1	0.1	1.3	0.1	<u></u>	5.6
Depreciation and amortization (included in cost of revenue)	4.0	0.1	·—	_	100	4.1
Other operating loss	0.1	_	) <del></del> ((	_	_	0.1
Interest expense	3.4	0.7	3.4	8.8	_	16.3
Other (income) expense, net	(0.3)	(0.1)	1.9	(1.9)	0.1	(0.3)
Income tax expense (benefit)	3.8	_		(2.6)	<u></u>	1.2
Non-controlling interest	0.7	(1.9)	(0.6)	_		(1.8)
Share-based compensation expense	_	0.1	-	0.6	-	0.7
Restructuring and exit costs	0.5	_	9 <del></del> 9	1-	_	0.5
Acquisition and disposition costs	0.2	_	0.1	(0.2)	(0.1)	_
Adjusted EBITDA	\$ 23.5	\$ (3.9)	\$ 0.8	\$ (3.4)	\$ (0.5)	S 16.5





(in millions)	Six Months Ended June 30, 2023										
	Infrastruc	ture	Life Sciences	s	pectrum	Non-Operating Corporate	Other and Eliminations	INNOVATE			
Net income (loss) attributable to INNOVATE Corp.	\$	9.0	\$ (5.7)	\$	(10.3)	\$ (20.1)	\$ 8.2	\$ (18.9)			
Adjustments to reconcile net income (loss) to Adjusted EBITDA:											
Depreciation and amortization		9.0	0.2		2.6	0.1	_	11.9			
Depreciation and amortization (included in cost of revenue)		7.9	0.1		1944	_	_	8.0			
Other operating income		-	_		(0.3)	_	_	(0.3)			
Interest expense		6.8	1.2		6.6	17.3	_	31.9			
Other (income) expense, net		(0.5)	(4.0)		3.7	(3.5)	(12.5)	(16.8)			
Income tax expense (benefit)		4.9	_		-	(1.6)	(1.2)	2.1			
Non-controlling interest		0.9	(3.8)		(1.2)	_	3.3	(0.8)			
Share-based compensation expense		_	0.3		_	0.9	-	1.2			
Restructuring and exit costs		1.0	-		-	1-	_	1.0			
Acquisition and disposition costs		8.0			0.1		1.2	2.1			
Adjusted EBITDA	s	39.8	\$ (11.7)	S	1.2	\$ (6.9)	\$ (1.0)	\$ 21.4			